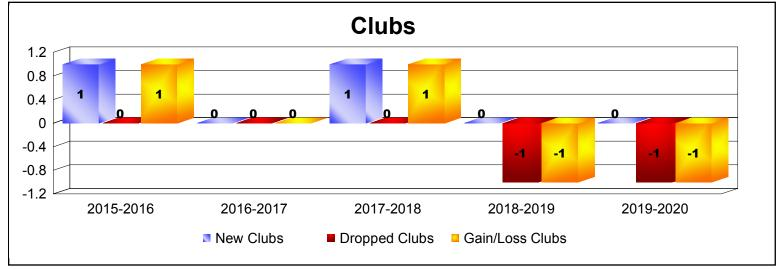
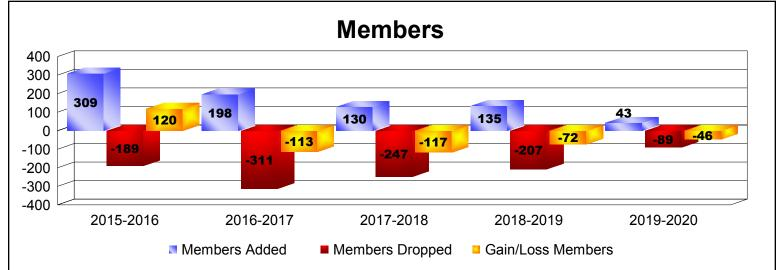
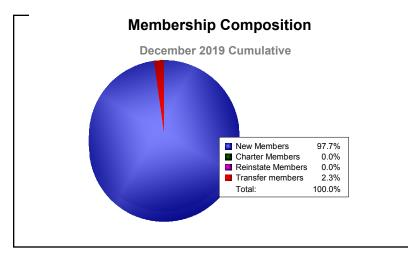
District 333 D

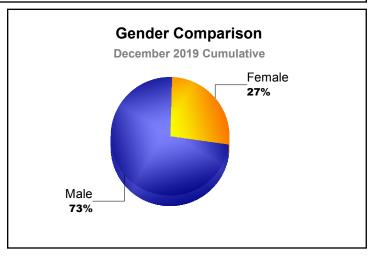
As of December 2019 Cumulative

Year	New Clubs	Dropped Clubs	Gain/ Loss Clubs	New Members	Charter Members	Reinstate Members	Transfer Members	Total Member Added	Total Members Dropped	Gain/ Loss Members
2015-2016	1	0	1	274	28	5	2	309	-189	120
2016-2017	0	0	0	197	0	1	0	198	-311	-113
2017-2018	1	0	1	105	20	4	1	130	-247	-117
2018-2019	0	-1	-1	134	0	0	1	135	-207	-72
2019-2020	0	-1	-1	42	0	0	1	43	-89	-46
Average	0	0	0	150	10	2	1	163	-209	-46









MBR0065 Page 1 of 1 1/6/2020 4:33:44AM